


#### **HYDRANGEA**

#### A Traditional Flowering Favourite







#### **HYDRANGEA**

**Summer Colour** 

Perfect for pots


**Events & Functions** 







## HYDRANGEA macrophylla




# HYDRANGEA Bi - COLOUIC



Toffee apple



Chique



You& me

## HYDRANGEA paniculata





Sundae fraise

## HYDRANGEA quercifolia






#### Positioning

Plant in a part shaded position.

Protect from hot afternoon sun and wind.

Mulch around plant.

Some added compost will help.



#### Soil & pH

Flower colour depends on variety or type.

pH of soil keeps flower colour.

Add Lime to increase alkalinity for pinks/reds

Add Blueing powder if acidity low

Whites & Others not affected by pH



#### Watering

Keep soil moist in summer.

Avoid spraying flowers.

Everyday in pots.



#### Pruning

Prune after flowering.

Late summer – (don't leave to winter).

Whole plant – round form.

Paniculata prune later for autumn flowering.

Fertilize after trimming & in spring.



#### Pest & Disease

Relatively tolerant.

Watch out for Aphis or Mites, black spot or powdery mildew.

Treat as required.





#### Indoors

Light position, (not direct sunlight).

Water regularly.

After flowering, cut back and plant in the garden.

#### Cut Flowers

Elegant & stunning.

Colour & versatility.

Long lasting.





#### Cut Flowers

Help to make them last....

- Fill a container with boiling water.
- Trim stems.
- Push flowers through a plastic bag so stems are protruding & flowers are protected in the bag.
- Sit stems in boiling water for a few hours.
- Revive flowers in cold water.



